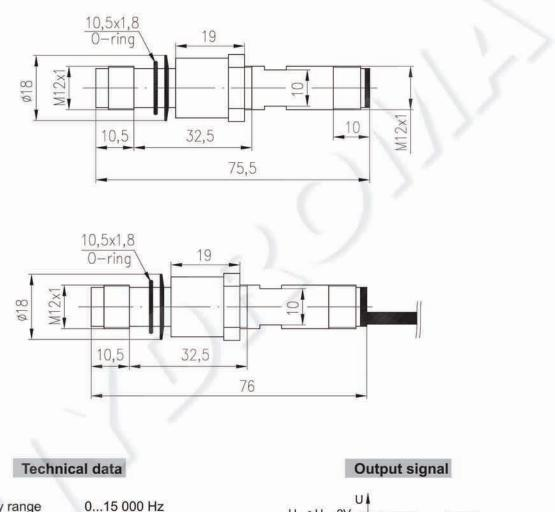


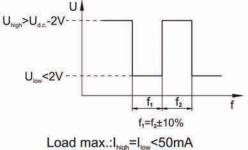
Speed Sensor type RS...

INTRODUCTION

"M+S Hydraulic" introduces new series of Speed sensor type RS...

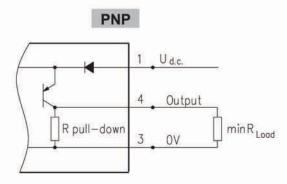


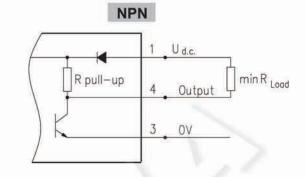
Frequency range0...15 000 HzOutputUniversal PUSH PULLPower supply10-30 VDCCurrent input<20 mA (@24 VDC)</td>Ambient Temperature-40...+125°C [-40...+257°F]ProtectionIP 67Plug connectorM12-SeriesMounting principleISO 6149



Motor type	MM	MP	MR	MH	MS	MT	MV
Pulses per revolution	30	36	36	42	54	84	102


Wiring diagrams







Stick type



Order Code for Speed Sensor

Sensor Code	Electric connection				
RS	Connector BINDER 713 series				
RSL2,5	Cable output 3x0,25; 2,5 m [98 in] long				
RSL3,5	Cable output 3x0,25; 3,5 m [138 in] long				
RSL5	Cable output 3x0,25; 5 m [196 in] long				
RSL10	Cable output 3x0,25; 10 m [394 in] long				

NOTE: *- The speed sensor is not fitted at the factory, but is supplied in a plastic bag with the motor. For installation see enclosed instructions.